


K-MODA

The K-Moda updates the classic style partition system with modern design features. K-Moda features stainless steel blade mounted pedestals and updated hardware. The K-Moda system is available in the widest range of materials providing more colour selection and the ability to choose from 13mm, 18mm or 33mm width front panels. It achieves all of this with the same quality and affordability of previous system designs.





LAMINATE TO CHOOSE FROM:

HIGH PRESSURE LAMINATES

Laminex

Laminex Structural Board

Formica

LOW PRESSURE LAMINATES

Melteca

Melamine

COMPACT LAMINATES

KerMac Compact **Laminex Compact**

APPLICATIONS

General Purpose

Dry areas

Wet areas (Compact only)

High humidity (Compact only)

FEATURES

Stainless Steel/Aluminium Blade pedestal **Anodised Aluminium channels**

Stainless Steel locks, coat hooks and fastenings

Anodised Aluminium channels





STANDARD MATERIALS

18mm thick MDF laminated board

13mm Compact laminate

18mm Structural Board

Non-standard facing panels made to order

For high humidity areas Marine plywood or compact laminate available

Anodised aluminium channel/headrail

Optional Accessories:

Toilet roll holders

Grab Rails

Pull Handles

Shower seats and brackets

Paper towel dispensers

Waste receptacles

Powder coated aluminium trim



DIMENSIONS AND INSTALLATION

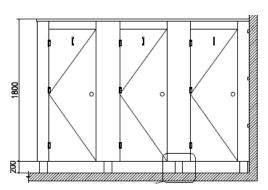
Width and depth vary to suit application Doors: Standard 600mm (560mm opening) Accessible 800mm (760mm minimum opening), Sliding doors on request

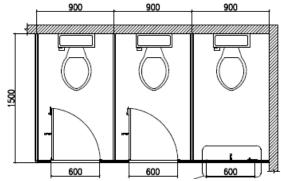
Standard panel height is 1800mm on 200mm pedestals

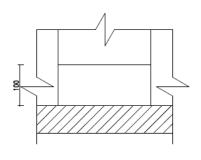
KerMac includes installation within the Auckland region. Alternatively, cubicles can be flat packed and shipped anywhere in the Australasian and Pacific region with installation instructions included.



CAD DRAWING







Larger CAD Drawings available on www.kermac.co.nz in PDF, DWG and DXF formats